## **TENNIS PRO Area Light**

### LightPlanet Bright technology

### Made for the Tennis Court

Model	Wattage	Drive Type	Lumens	Colour (CCT)	Warranty
LPTENPRO	300   320   350	DONE (Long-life)	45,000   48,000   53,000	4,000k	5 years





Spigot Mount accessory available in 60mm & 76mm OD

#### **Features & Benefits**

- Ultra slim light weight
- Asymmetrical beam type 3
- Switchable wattage
- 150+ lumen per watt
- Long life SOSEN Driver
- 10Kva Surge protection
- IP66 Rated
- IK10 Rated
- Corrosion resistive, powder coated body
- Backed by a 5 year warranty period

- Quick fix bracket included
- Spigot Mount option is available
- Excellent tennis court lighting products offering a wide, asymmetrical beam type

#### **Dimensions & Weight**









Model	Length	Width	Spigot Connection	Net Weight
LPTENPRO	685mm	362mm	60mm	11.00kg

10k Surge Protection



#### **Technical Specifications**

Voltage	Wattage	Power Factor	Beam Angle	Colour	Life Cycle
AC120-240V	300 / 320 / 350	>0.93	A-Sym 140 x 60°	4,000k	60,000 Hrs
IP Rating	Corrosion Rating	CRI >75	Diffused No - Bead	Surge Protection Yes - 10kVa	Heat Rating -30°c to +45°c

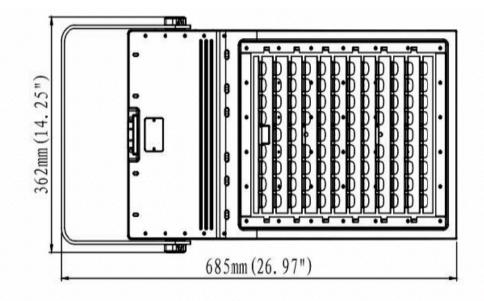
<sup>\*</sup> Please Note: Light Planet's warranty covers for defective products only. No incidentals like labor or hire cost shall be claimed from any party. Please read our T&C for further information.

# **TENNIS PRO Area Light**



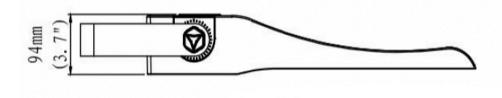
Phone: 1300 533 489

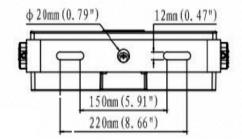
#### **Dimensions & Installation Options**





Excellent for both commercial and residential Tennis Court applications







<sup>\*</sup> Please Note: Light Planet's warranty covers for defective products only. No incidentals like labor or hire cost shall be claimed from any party. Please read our T&C for further information.